Macro Monthly

Economics GLOBAL

Interest rate cuts delayed

- With inflation no longer surprising on the downside...
- ...and labour market resilience likely to support consumer demand...
- ...markets now expect rates to be cut later (and by less) in 2024

Markets remain focused on the timing of central bank rate cuts, as central banks focus on the latest inflation data to see when they believe they can start to trim rates.

Proceeding with caution

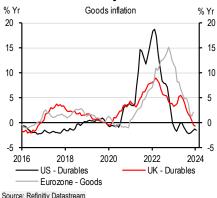
For many central bankers, the data since the start of 2024 have left them in a bind. Inflation in January, notably in the US, **was slightly higher than expectations**, and with growth holding up and some positive signals emerging in real wage growth and activity surveys like the PMIs, policymakers could be forgiven for proceeding with caution.

The **risks to both growth and inflation are balanced** – with concerns about higher rates leading to more stress for some firms and households being offset by recoveries in global manufacturing and still-robust consumer demand in much of the world. Food and energy prices still pose downside risks to inflation in the near term, but **services inflation may remain sticky** amid strong demand from consumers (see Charts 1 and 2).

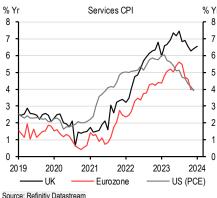
Resilient data is delaying rate cuts

Inflation is moderating but services inflation is stickier

1. Goods inflation has proven to be somewhat transitory...



2. ...but services inflation has been much stickier



The challenges are greater still in some emerging markets which are seeing domestic macroeconomic conditions that warrant rate cuts, but they are **likely to await signals from the Federal Reserve** before acting to mitigate capital outflows and safeguard currencies.





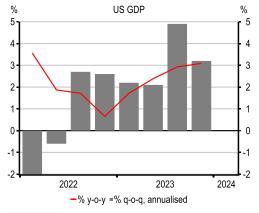
Interest rate outlook

We look at some of the key data on an economy-by-economy basis that will **determine the likely timing and pace of any rate cuts** from central banks.

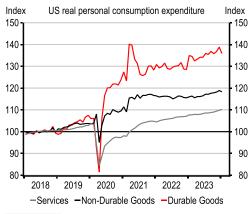
We expect the Federal Reserve to cut in June...

In the US, Q4 GDP exceeded expectations and Q1 looks set to be a similarly strong story based on the latest Atlanta Federal Reserve GDPNow print. With January's core Personal Consumption Expenditures inflation data picking up, the path to achieving the 2% target may not be so easy, particularly with the labour market data remaining strong. **We still expect the first Federal Reserve rate cut in June.**

3. GDP growth was strong in H2 2023...



4. ...supported by robust consumption



Source: Macrobond

Source: Macrobono

...along with the European Central Bank

In Europe, activity has been weaker. The UK ended 2023 on a technical recession and eurozone growth was non-existent through the year. But there are signs it is past the trough in activity: PMIs have picked up, labour markets remain firm, and positive real wage growth is poised to support consumption going forwards. Inflation continues to edge lower but we expect services inflation to stay sticky amid high wage growth and stronger demand. We look for the European Central Bank to start its cutting cycle in June and the Bank of England in August.

Asia's central banks await a shift by the Federal Reserve

In Asia, most central banks are seeing improving growth and lower inflation but **await a shift by the Federal Reserve** while in mainland China ongoing stimulus measures for the property market may also see a recovery in 2024 **led by a recovery in consumer spending**.

Tough choices

Globally central banks face tough choices on when to start easing – and with growth holding up and inflationary pressures lingering, **the likely timing is moving later**.



Key recent releases

| Date | Market | Release | Period | Actual | Consensus expectation | Prior | Actual vs. Consensus |
|--------|----------------|--------------------------------|--------|--------|-----------------------|-------|-------------------------|
| 26 Feb | Japan | CPI (year) | Jan | 2.2% | 1.9% | 2.6% | ^ |
| 28 Feb | US | Real GDP (quarter, annualised) | Q4 | 3.2% | 3.3% | 3.3% | • |
| 1 Mar | Eurozone | *** | Feb | 2.6% | 2.5% | 2.8% | ^ |
| 1 Mar | US | ISM manufacturing (index) | Feb | 47.8 | 49.5 | 49.1 | • |
| 5 Mar | Mainland China | Caixin services PMI (index) | Feb | 52.5 | 52.9 | 52.7 | • |
| 5 Mar | US | ISM services (index) | Feb | 52.6 | 53.0 | 53.4 | • |
| 7 Mar | Mainland China | Exports (year) | Feb | 7.1% | 1.9% | 2.3% | ^ |
| 8 Mar | Eurozone | ' '' ' | Q4 | 0.1% | 0.1% | 0.1% | \rightarrow |
| 8 Mar | US | Non-farm payrolls (000s) | Feb | 275 | 200 | 229 | ^ |

Source: Bloomberg, HSBC

Key upcoming events

| Date | Market | Release | Period |
|--------|----------------|---|--------|
| 14 Mar | US | Retail sales | Feb |
| 17 Mar | Mainland China | Retail sales | Feb |
| 19 Mar | Mainland China | People's Bank of China interest rate announcement | - |
| 20 Mar | UK | CPI | Feb |
| 20 Mar | US | Federal Reserve interest rate announcement | - |
| 21 Mar | EU / UK / US | PMIs | Mar |
| 22 Mar | UK | Retail sales | Feb |
| 29 Mar | US | Inflation | Feb |
| 30 Mar | Mainland China | NBS Manufacturing PMI | Mar |
| 3 Apr | Eurozone | Inflation | Mar |

Source: Refinitiv Eikon, HSBC

[↑] Positive surprise – actual is higher than consensus, ♦ Negative surprise – actual is lower than consensus, ♦ Actual is in line with consensus



Disclosure appendix

Important disclosures

Additional disclosures

- 1 This report is dated as at 11 March 2024.
- 2 All market data included in this report are dated as at close 08 March 2024, unless a different date and/or a specific time of day is indicated in the report.
- 3 HSBC has procedures in place to identify and manage any potential conflicts of interest that arise in connection with its Research business. HSBC's analysts and its other staff who are involved in the preparation and dissemination of Research operate and have a management reporting line independent of HSBC's Investment Banking business. Information Barrier procedures are in place between the Investment Banking, Principal Trading, and Research businesses to ensure that any confidential and/or price sensitive information is handled in an appropriate manner.
- 4 You are not permitted to use, for reference, any data in this document for the purpose of (i) determining the interest payable, or other sums due, under loan agreements or under other financial contracts or instruments, (ii) determining the price at which a financial instrument may be bought or sold or traded or redeemed, or the value of a financial instrument, and/or (iii) measuring the performance of a financial instrument or of an investment fund.



Disclaimer

This document is prepared by The Hongkong and Shanghai Banking Corporation Limited ('HBAP'), 1 Queen's Road Central, Hong Kong. HBAP is incorporated in Hong Kong and is part of the HSBC Group. This document is distributed by HSBC Bank Canada, HSBC Continental Europe, HBAP, HSBC Bank (Singapore) Limited, HSBC Bank (Taiwan) Limited, HSBC Bank Malaysia Berhad (198401015221 (127776-V))/HSBC Amanah Malaysia Berhad (200801006421 (807705-X)), The Hongkong and Shanghai Banking Corporation Limited, India (HSBC India), HSBC Bank Middle East Limited, HSBC UK Bank plc, HSBC Bank plc, Guernsey Branch, HSBC Private Bank (Suisse) SA, HSBC Private Bank (Suisse) SA, HSBC Private Bank (Suisse) SA, HSBC Private Bank Suisse SA, South Africa Representative Office, HSBC Financial Services (Lebanon) SAL, HSBC Private banking (Luxembourg) SA and The Hongkong and Shanghai Banking Corporation Limited (collectively, the "Distributors") to their respective clients. This document is for general circulation and information purposes only. This document is not prepared with any particular customers or purposes in mind and does not take into account any investment objectives, financial situation or personal circumstances or needs of any particular customer. HBAP has prepared this document based on publicly available information at the time of preparation from sources it believes to be reliable but it has not independently verified such information. The contents of this document are subject to change without notice. HBAP and the Distributors are not responsible for any loss, damage or other consequences of any kind that you may incur or suffer as a result of, arising from or relating to your use of or reliance on this document. HBAP and the Distributors give no guarantee, representation or warranty as to the accuracy, timeliness or completeness of this document. This document is not investment advice or recommendation nor is it intended to sell investments or services or solicit purchases or subscriptions for them. You should not use or rely on

The following statement is only applicable to HSBC Bank (Taiwan) Limited with regard to how the publication is distributed to its customers: HSBC Bank (Taiwan) Limited ("the Bank") shall fulfill the fiduciary duty act as a reasonable person once in exercising offering/conducting ordinary care in offering trust services/business. However, the Bank disclaims any guaranty on the management or operation performance of the trust business.

The following statement is only applicable to by HSBC Bank Australia Limited ABN 48 006 434 162, AFSL/ACL 232595 (HBAU). HBAP has a Sydney Branch ARBN 117 925 970 AFSL 301737. The statements contained in this document are general in nature and do not constitute investment research or a recommendation, or a statement of opinion (financial product advice) to buy or sell investments. This document has not taken into account your personal objectives, financial situation and needs.

Because of that, before acting on the document you should consider its appropriateness to you, with regard to your objectives, financial situation, and needs.

Important Information about the Hongkong and Shanghai Banking Corporation Limited, India ("HSBC India")

HSBC India is a branch of The Hongkong and Shanghai Banking Corporation Limited. HSBC India is a distributor of mutual funds and referrer of investment products from third party entities registered and regulated in India. HSBC India does not distribute investment products to those persons who are either the citizens or residents of United States of America (USA), Canada, Australia or New Zealand or any other jurisdiction where such distribution would be contrary to law or regulation.

In mainland China, this document is distributed by HSBC Bank (China) Company Limited ("HBCN") and HSBC FinTech Services (Shanghai) Company Limited to its customers for general reference only. This document is not, and is not intended to be, for the purpose of providing securities and futures investment advisory services or financial information services, or promoting or selling any wealth management product. This document provides all content and information solely on an "as-is/as-available" basis. You SHOULD consult your own professional adviser if you have any questions regarding this document.

The material contained in this document is for general information purposes only and does not constitute investment research or advice or a recommendation to buy or sell investments. Some of the statements contained in this document may be considered forward looking statements which provide current expectations or forecasts of future events. Such forward looking statements are not guarantees of future performance or events and involve risks and uncertainties. Actual results may differ materially from those described in such forward-looking statements as a result of various factors. HSBC India does not undertake any obligation to update the forward-looking statements contained herein, or to update the reasons why actual results could differ from those projected in the forward-looking statements. Investments are subject to market risk, read all investment related documents carefully.

© Copyright 2024. The Hongkong and Shanghai Banking Corporation Limited, ALL RIGHTS RESERVED.

No part of this document may be reproduced, stored in a retrieval system, or transmitted, on any form or by any means, electronic, mechanical, photocopying, recording or otherwise, without the prior written permission of The Hongkong and Shanghai Banking Corporation Limited.

Important information on sustainable investing

"Sustainable investments" include investment approaches or instruments which consider environmental, social, governance and/or other sustainability factors (collectively, "sustainability") to varying degrees. Certain instruments we include within this category may be in the process of changing to deliver sustainability outcomes.

There is no guarantee that sustainable investments will produce returns similar to those which don't consider these factors. Sustainable investments may diverge from traditional market benchmarks.

In addition, there is no standard definition of, or measurement criteria for sustainable investments, or the impact of sustainable investments ("sustainability impact"). Sustainable investment and sustainability impact measurement criteria are (a) highly subjective and (b) may vary significantly across and within sectors.

HSBC may rely on measurement criteria devised and/or reported by third party providers or issuers. HSBC does not always conduct its own specific due diligence in relation to measurement criteria. There is no guarantee: (a) that the nature of the sustainability impact or measurement criteria of an investment will be aligned with any particular investor's sustainability goals; or (b) that the stated level or target level of sustainability impact will be achieved.

Sustainable investing is an evolving area and new regulations may come into effect which may affect how an investment is categorised or labelled. An investment which is considered to fulfil sustainable criteria today may not meet those criteria at some point in the future.

[1231281]